
# Best Management Practices

Trapping Coyotes in the Western United States

**UPDATED 2021** 





Best Management Practices (BMPs) are carefully researched recommendations designed to address animal welfare and increase trappers' efficiency and selectivity. The extensive research and field-testing used to develop BMPs are described in the introduction of this manual. The evaluation methods used to develop BMPs have been standardized, enabling BMPs to be easily updated and revised as new traps and techniques become available. All traps listed in the BMP have been tested and meet performance standards for animal welfare, efficiency, selectivity, practicality, and safety.

Trapping BMPs provide options, allowing for discretion and decision making in the field. It does not present a single choice that can or must be applied in all cases. They are meant to be implemented in a voluntary and educational approach. BMPs are the product of on-going work that may be updated as additional traps are identified through future scientific testing.

# The Western Coyote at a Glance

### **Characteristics**

The Western coyote is a medium to large member of the canid family (Figure WC1). Adults average 20 to 35 pounds, and males are larger than females. Primarily nocturnal, but may be active during the day. The scientific name is *Canis latrans*.

### Range

Coyotes occur throughout North America from the edge of the northern tundra south to Central America. In the United States, all 48 contiguous states and Alaska have populations, though densities vary with habitat quality. Densities are highest in the plains region and in the south-central states.

### Habitat

Originally an inhabitant of the open grasslands and prairies of the western United States and southern Canada, the coyote has adapted to a wide range of habitat conditions from southern swamps to northern spruce-fir forests. They also occur in urban and suburban environments, including some of the largest cities in the United States.

### **Food Habits**

Coyotes are opportunistic predators. They commonly prey upon small animals (mice, rabbits, reptiles, and insects), sometimes including pets, and often consume scavenged food items and carrion, as well as fruits, seeds, and other plant material. Coyotes also kill mammals such as deer, antelope, and livestock.

### Reproduction

Breeding occurs in late winter, and three to six pups are born about 60 days after breeding. Females normally do not breed until their second winter. Pairs may remain together for several years; both parents care for pups. Young usually disperse from their birth range in the fall when they are about six months old.



### **Populations**

Population trends vary across the Western United States, but coyotes are generally abundant, and becoming less wary of people. Coyote densities are highly variable depending on habitat quality and range from one animal for every five square miles to an average of six animals per square mile. Adult coyotes may range over an area of 2-20 square miles, depending on the time of year. Family groups defend well-defined territories; pairs and solitary individuals do not.

### **Comments**

Coyote range has expanded dramatically since the mid-1800s. Coyote populations spread from western grasslands north to Alaska, west across the Rocky Mountains to the Pacific Ocean, and east to the Atlantic coast. This increase in population and range occurred during a time of extensive habitat change and despite concerted efforts to control and eradicate them. Few other mammals have shown such adaptability. As coyotes have occupied suburban areas they have become less wary of people, and in recent years attacks on people have been documented.

Coyotes cause considerable damage to livestock and natural resources in the western regions of the United States. Even with coyote damage management programs in place, livestock producers lose in excess of \$12 million in direct predation by coyotes annually. Additionally, coyote management is necessary to help recover some threatened and endangered species.

# General Overview of Traps Meeting BMP Criteria for Coyotes in the Western United States

Two basic types of traps were tested for coyotes: foothold restraining traps and cable devices (Table WC2). Examples, brief descriptions, and mechanical details of the various makes and models that meet BMP criteria are given in the next section.

Table WC2. Overview of traps meeting BMP criteria for coyotes in the Western United States.

Trap Category	Jaw/Frame Characteristics	Inside Jaw/ Frame Spread at Dog*	Inside Width at Jaw/ Frame Hinge Posts*
Coil-spring	Padded	4 <sup>5/8</sup> - 5 <sup>1/</sup> 2	) - 6 <sup>1/</sup> 2
	Unmodified	4 11/16 - 6 1/8	5 - 6 <sup>3/</sup> 8
	Offset, laminated and/or wide	4 /8 - 5 13/16	4 5/8 - 6 <sup>3/</sup> 4
Powered Cable	Smooth, round rod, <sup>1/</sup> 8 inch cable	6 3/8	6
Device			

<sup>\*</sup> Inches



### **General Considerations When Trapping Western Coyotes**

Jaw-type Traps

- Many currently-used trap models meet specifications
- Pan-tension set at 4 pounds improves selectivity and foot placement in the trap
- Captures and holds animals alive, allowing for release

### Powered Cable Devices (foot capture)

- Pan-tension set at 4 pounds improves selectivity
- Large cable-loop diameter minimizes capture of smaller species
- Cables require frequent replacement
- Captures and holds animals alive, allowing for release

# Specifications of Traps Meeting BMP Criteria for Coyotes in the Western United States

As more capture devices are tested and new information becomes available, they will be added to an updated list. Mechanical descriptions of tested traps are given as an aid to trappers or manufacturers who may wish to measure, build, or modify traps to meet these specifications. Also, other commercially available traps, modified traps, or other capture devices not yet tested may perform as well as, or better than the listed BMP traps. References to trap names are provided to identify the specific traps tested. This list is provided for information purposes only, and does not imply an endorsement of any manufacturer.

These are average mechanical measurements which are rounded to the nearest <sup>1/</sup>16 inch. There may be up to <sup>1/</sup>8 inch variation in specifications on the part of the manufacturer. Manufacturers use recognizable names, such as "No. 2" coil-spring, to identify certain traps. However, there is no standardized system linking mechanical design features with trap names. The mechanical features of these traps are listed so that similar traps may be identified. The performance of anchoring systems was not specifically evaluated. However, methods of attachment are described for informational purposes.

# Figure WC3. Padded jaw

coil-spring trap



### Padded Jaws (Figures WC3-WC8)

### Average Mechanical Description and Attributes

Inside jaw spread (at dog): 4 5/8 inches

Inner width: 4 3/4

Inside width at jaw hinge posts: 5 inches Jaw width: 3/8 inch round padded jaw

Jaw thickness: ½ inch

Padding: Manufacturer-supplied rubber pads

Main Trap Springs: Two 0.150 inch wire-diameter springs

Base plate: Reinforced with D-ring

Any trap that has similar specifications may be considered a BMP trap regardless of brand or source of modification, although performance information on all other BMP criteria (see Introduction: "Criteria for Evaluation of Trapping Devices" pages 4-6) needs to be considered as well. The trap tested was the Oneida Victor® No. 1 3/4 Soft Catch<sup>TM</sup> coil-spring trap (Figure WC3).

### Additional Information

- Chain attachment used in the trap testing: 12 inches center-mounted with four swivels, one shock spring, and anchored with a stake.
- Selectivity features: Brass pan tension machine screw; pan tension set so four pounds of pressure triggered the trap and checked and readjusted as needed after every capture.
- Special considerations for practicality: Some damage to trap pads should be expected and will require occasional replacement as a normal part of trap maintenance and upkeep. Special care should be taken to prevent odor contamination of the rubber jaws. Avoid using petroleum-based dye directly on the rubber pads. This device also meets BMP criteria for Eastern coyotes.



### Average Mechanical Description and Attributes

Inside jaw spread (at dog): 5 ½ inches

Inner width: 6 3/8

Inside width at jaw hinge posts: 6 1/8 inches Jaw width: 5/8 inch square padded jaw

Jaw thickness: 5/8 inch

Padding: Manufacturer-supplied rubber pads Coilsprings: Two 0.160 inch wire-diameter springs

Base plate: Reinforced with D-ring

Any trap that has similar specifications may be considered a BMP trap regardless of brand or source of modification, although performance information on all other BMP criteria (see Introduction: "Criteria for Evaluation of Trapping Devices" pages 4-6) needs to be considered as well. The trap tested was the Bridger® No. 3 rubber jaw coilspring trap (Figure WC4).

### Additional Information

- Chain attachment used in the trap testing: 9 inch center-mounted with two swivels, one shock spring, and anchored with a stake.
- Selectivity features: Pan tension machine screw; pan tension set so four pounds of pressure triggered the trap and checked and readjusted as needed after every capture.
- Special considerations for practicality: Some damage to trap pads should be expected and will require occasional replacement as a normal part of trap maintenance and upkeep. Special care should be taken to prevent odor contamination of the rubber jaws. Avoid using petroleum-based dye directly on the rubber pads. This device also meets BMP criteria for Eastern coyotes.

OTE 5



Inside jaw spread (at dog):  $5 \frac{1}{4}$  inches

Inner width: 67/16 inches

Inside width at jaw hinge posts: 6 inches Jaw width: ½ inch round padded jaw

Jaw thickness: 5/8 inch

Padding: Manufacturer-supplied rubber pads

Main trap springs: Two 0.160 inch wire-diameter springs

Base plate: Reinforced with D-ring

Any trap that has similar specifications may be considered a BMP trap regardless of brand or source of modification, although performance information on all other BMP criteria (see Introduction: "Criteria for Evaluation of Trapping Devices" pages 4-6) needs to be considered as well. The trap tested was the Duke<sup>TM</sup> No. 3 rubber jaw coil-spring trap ( Figure WC5).

### Additional Information

• Chain attachment used in the trap testing: 9 inch center-mounted with two swivels, one shock spring, and anchored with a stake.

• Selectivity features: Brass pan tension machine screw; pan tension set so four pounds of pressure triggered the trap and checked and readjusted as needed after every capture.

Special considerations for practicality: Some damage to trap pads should be expected
and will require occasional replacement as a normal part of trap maintenance and upkeep.
 Special care should be taken to prevent odor contamination of the rubber
jaws. Avoid using petroleum-based dye directly on the rubber pads. This device also BMP
criteria for Eastern coyotes.



### Average Mechanical Description and Attributes

Inside jaw spread (at dog): 5 3/16 inches

Inner width: 6 <sup>1/</sup>16 inches

Inside width at jaw hinge posts: 6 <sup>7/</sup>16 inches Jaw width: <sup>9/</sup>16 inch round padded jaw

Jaw thickness: 3/8 inch

Padding: Manufacturer supplied rubber pads

Main trap springs: Two 0.145 inch wire-diameter springs Additional springs: Two 0.115 inch wire-diameter springs

Base plate: Reinforced with D-ring

Any trap that has similar specifications may be considered a BMP trap regardless of brand or source of modification, although performance information on all other BMP criteria (see "Criteria for Evaluation of Trapping Devices": Introduction pp. 4-6) needs to be considered as well. The trap tested was the Woodstream™ Victor No. 3 Softcatch coil-spring, modified with four-coils (Figures WC6A -6B).

### Additional Information

• Chain attachment used in trap testing: 18 inch center-mounted with three swivels, one shock spring, and anchored with a stake.

• Selectivity features: Brass pan tension machine screw; pan tension set so two pounds of pressure triggered the trap, and checked and readjusted as needed after every capture.

• Special considerations for practicality: Some damage to trap pads should be expected and will require occasional replacement as a normal part of trap maintenance and upkeep. Special care should be taken to prevent odor contamination of the rubber jaws. Avoid using petroleum-based dye directly on the rubber pads. This device also meets BMP criteria for Eastern coyotes.



Figure WC5 Padded jaw coil-spring trap







WESTERN COYOTE



Inside jaw spread (at dog): 5 ½ inches

Inner width: 6 inches

Inside width at jaw hinge posts: 6 1/2 inches

Jaw width: <sup>3/</sup>4 inch Jaw thickness: <sup>9/</sup>16 inch

Main trap springs: Four 0.150 inch diameter wire coil-spring

Base plate: Reinforced, D-ring chain attachment

Any trap that has similar specifications may be considered a BMP trap regardless of brand or source of modification, although performance information on all other BMP criteria (see "Criteria for Evaluation of Trapping Devices": Introduction pages 4-6) needs to be considered as well. The trap tested was the Jake™ Trap coil-spring trap (Figures WC7a-WC7b).

### Additional Information

- Chain attachment used in trap testing; 18 inch chain center-mounted with three swivels, one in-line shock spring, and anchored with a stake.
- Selectivity features: Pan tension set so approximately four pounds of pressure triggered the trap, and was checked and readjusted as needed after capture.
- Special considerations for practicality: Some damage to trap pads should be
  expect-ed and will require occasional replacement as a normal part of trap
  maintenance and upkeep. Special care should be taken to prevent odor
  contamination of the rub-ber jaws. Avoid using petroleum-based dye directly on the
  rubber pads. This device meets BMP criteria for Eastern coyotes.



### Average Mechanical Description and Attributes

Inside jaw spread (at dog): 4 5/8 inches

Inner width: 5 7/8 inches

Inside width at jaw hinge posts: 6 1/4 inches

Jaw width: 9/16 inch padded jaw

Jaw thickness: 9/16 inch

Padding: Manufacturer supplied rubber pads

Main trap springs: Two 0.148 inch wire-diameter springs Additional springs: Two 0.118 inch wire-diameter springs

Base plate: Reinforced with D-ring

Any trap that has similar specifications may be considered a BMP trap regardless of brand or source of modification, although performance information on all other BMP criteria (see "Criteria for Evaluation of Trapping Devices": Introduction pp. 4-6) needs to be considered as well. The trap tested was the Minnesota Brand™ MB 550-RC-RJ-4 coiled rubber jaw coil-spring trap (Figures WC8).

- Chain attachment used in the trap testing: 9 inch center-mounted with two swivels, one shock spring, and anchored with a stake.
- Selectivity features: Pan tension set so ~3.2 pounds of pressure triggered the trap. Tension was checked and readjusted as needed after every capture.
- Special considerations for practicality: Some damage to trap pads should be expected and will require occasional replacement as a normal part of trap maintenance and upkeep. Special care should be taken to prevent odor contamination of the rubber jaws. Avoid using petroleum-based dye directly on the rubber pads. This device also BMP criteria for Eastern coyotes.



**Figure WC7a.** Jake Padded jaw coil-spring trap (open)




**Figure WC7b.** Jake padded jaw coil-spring trap (closed)




**Figure WC8** MB 550-RC-RJ-4-coiled padded jaw coil-spring trap (open)









### **Unmodified Jaws** (Figures WC9 -WC10)

Average Mechanical Description and Attributes

Inside jaw spread (at dog): 5 1/4 inches

Inner width: 4 9/16 inches

Inside width at jaw hinge posts: 5 inches Jaw width: 1/2 inch smooth round jaw

Jaw thickness: 1/8 inch

Main trap springs: Two 0.145 inch wire-diameter springs

Base plate: Not reinforced

Any trap that has similar specifications may be considered a BMP trap regardless of brand or source of modification, although performance information on all other BMP criteria (see "Criteria for Evaluation of Trapping Devices": Introduction pp. 4-6) needs to be considered as well. The trap tested was the Woodstream<sup>TM</sup> Victor No. 1.75 coil-spring (Figures WC9a–WC9b).

### Additional Information

- Chain attachment used in trap testing: 9 <sup>1/2</sup> inch center-mounted with two swivels, one shock spring, and anchored with a stake.
- Selectivity features: Brass pan tension machine screw; pan tension set so two pounds of pressure triggered the trap, and checked and readjusted as needed after every capture.
- Special considerations for practicality: This device also meets BMP criteria for red foxes and Eastern coyotes.



### Average Mechanical Description and Attributes

Inside jaw spread (at dog): 6 1/8 inches

Inner width: 5 <sup>7/</sup>8 inches

Width at jaw hinge posts: 6 <sup>3/8</sup> inches Jaw width: <sup>5/8</sup> inches smooth round jaw

Jaw thickness: <sup>3/</sup>16 inches

Main trap springs: Two 0.160 inch wire-diameter springs

Base plate: Not reinforced

Any trap that has similar specifications may be considered a BMP trap regardless of brand or source of modification, although performance information on all other BMP criteria (see "Criteria for Evaluation of Trapping Devices": Introduction pp. 4-6) needs to be considered as well. The trap tested was the Bridger™ No. 3 coil-spring (Figure WC10).

- Chain attachment used in the trap testing: 9 1/2 inch center-mounted with two swivels, one shock spring, and anchored with a stake.
- Selectivity features: Pan tension machine screw; pan tension was set so two-four pounds of pressure triggered the trap and was checked and readjusted as needed after every capture.



### Offset and/or Laminated Jaws (Figures WC11 - WC28)

### Average Mechanical Description and Attributes

Inside jaw spread (at dog): 4 11/16 inches

Inner width: 4 <sup>7/8</sup> inches

Width at jaw hinge posts: 5 3/8 inches

Jaw width: <sup>7/</sup>16 inches
Jaw thickness: <sup>7/</sup>16 inches

Jaw offset: 5/16 inches

Main trap springs: Two 0.150 inch wire-diameter springs

Base plate: Reinforced with D-ring

Any trap that has similar specifications may be considered a BMP trap regardless of brand or source of modification, although performance information on all other BMP criteria (see "Criteria for Evaluation of Trapping Devices": Introduction pp. 4-6) needs to be considered as well. The trap tested was the Coyote Cuff™ No. 22 coilspring (Figure WC11).

### Additional Information

- $\bullet$  Chain attachment used in trap testing: 9  $^{1/2}$  inch center-mounted with two swivels, one shock spring, and anchored with a stake.
- Selectivity features: Pan tension set so two pounds of pressure triggered the trap, and checked and readjusted as needed after every capture.



### Average Mechanical Description and Attributes

Inside jaw spread (at dog): 5 1/8 inches

Inner width: 5 1/4 inches

Inside width at jaw hinge posts: 5 3/8 inches

Jaw width: ½ inch Jaw thickness: 3/16 inch

Jaw thickness with laminations: 3/8 inch Lamination: 3/16 inch above jaw

Jaw offset: 3/16 inch

Main trap springs: 0.135 inch diameter wire coil-springs Additional springs: 0.115 inch diameter wire coil springs

Base plate: Reinforced, D-ring chain attachment

Any trap that has similar specifications may be considered a BMP trap regardless of brand or source of modification, although performance information on all other BMP criteria (see "Criteria for Evaluation of Trapping Devices": Introduction pages 4-6) needs to be considered as well. The trap tested was the Bridger™ 165 Offset Modified (with 3/16-inch offset, 3/16-inch above jaw lamination and with 4 coilsprings). (Figures WC12a and WC12b)

### Additional Information

- Chain attachment used in trap testing; 9 inch chain center-mounted with three swivels, one in-line shock spring, and anchored with a stake.
- Selectivity features: Pan tension set so approximately two-four pounds of pressure triggered the trap, and was checked and readjusted as needed after capture.
- Special considerations for practicality: This device also meets BMP criteria for Eastern coyote.


Figure WC11. Offset wide igw

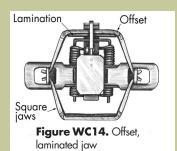
**Figure WC11.** Offset, wide jaw coil-spring trap (open)











Inside jaw spread (at dog): 5 <sup>1</sup>/16 inches

Inner width: 4 9/16 inches

Inside width at jaw hinge posts: 5 <sup>1</sup>/<sub>16</sub> inches Jaw width: <sup>7/</sup><sub>16</sub> inch wide, smooth round jaw

Jaw thickness: <sup>5/</sup>16 inch

Jaw thickness with lamination: <sup>1/2</sup> inch Lamination: <sup>3/</sup>16 inch above-jaw lamination

Jaw offset: 3/16 inch

Main trap springs: Two 0.135 inch wire-diameter springs

Base plate: Not reinforced

Any trap that has similar specifications may be considered a BMP trap regardless of brand or source of modification, although performance information on all other BMP criteria (see "Criteria for Evaluation of Trapping Devices": Introduction pp. 4-6) needs to be considered as well. The trap tested was the Woodstream<sup>TM</sup> Victor No. 1.75 coil-spring trap modified with offset, laminated jaws (lamination on top). (Figure WC13)

### Additional Information

- Chain attachment used in trap testing: 9 <sup>1/2</sup> inch center-mounted with two swivels, one shock spring, and anchored with a stake.
- Selectivity features: Brass pan tension machine screw; pan tension set so two pounds of pressure triggered the trap, and checked and readjusted as needed after every capture.
- Special considerations for practicality: This device also meets BMP criteria for American badger, bobcat, gray fox, red fox and Eastern coyote.



### Average Mechanical Description and Attributes

Inside jaw spread (at dog): 5 ½ inches

Inside jaw spread (between below-jaw lamination): 5 inches

Inner width: 5 <sup>1/</sup>16 inches

Inside width at jaw hinge posts: 5 9/16 inches

Jaw width: 7/16 inch hexagonal jaw

Jaw thickness: 3/16 inch

Jaw thickness with lamination: <sup>7/</sup>16 inches Lamination: <sup>3/</sup>16 inch below-jaw lamination

Jaw offset: 3/16 inch

Main trap springs: Two 0.145 inch wire-diameter springs Additional springs: Two 0.11 inch wire-diameter springs

Base plate: Reinforced with D-ring

Any trap that has similar specifications may be considered a BMP trap regardless of brand or source of modification, although performance information on all other BMP criteria (see "Criteria for Evaluation of Trapping Devices": Introduction pp. 4-6) needs to be considered as well. The trap tested was the Bridger<sup>TM</sup> No. 2 square jaw modified with , offset laminated coil-spring, four-coiled (lamination on bottom of jaw) (WC14).

- Chain attachment used in trap testing: 18 inch center-mounted with three swivels, one shock spring, and anchored with a stake.
- Selectivity features: Brass pan tension machine screw; pan tension set so two pounds of pressure triggered the trap, and checked and readjusted as needed after every capture.
- Special considerations for practicality: This device also meets BMP criteria for red foxes and Eastern coyotes.



Inside jaw spread (at dog): 4 1/2 inches

Inner width: 4 <sup>5/8</sup> inches

Inside width at jaw hinge posts: 5 inches

Jaw width: 1/2 inch Jaw thickness: 1/8 inch

Jaw thickness with lamination: 9/16 inch

Lamination:  $^{3}/_{16}$  inch above jaw and  $^{1}/_{4}$  inch below jaw

Jaw offset: 3/16 inch

Main trap springs: Four 0.145 inch diameter wire coil-springs

Base plate: Reinforced, D-ring chain attachment

Any trap that has similar specifications may be considered a BMP trap regardless of brand or source of modification, although performance information on all other BMP criteria (see "Criteria for Evaluation of Trapping Devices": Introduction pages 4-6) needs to be considered as well. The trap tested was the Oneida Victor<sup>TM</sup> #1.75 equipped with <sup>3</sup>/<sub>16</sub>-inch offset, double rounded steel jaw laminations (<sup>3</sup>/<sub>16</sub>-inch on topside of jaw and <sup>1</sup>/<sub>4</sub>-inch on underside of jaws) and with 4 coil springs (Figure WC15).

### Additional Information

- Chain attachment used in trap testing; 9 inch chain center-mounted with three swivels, one in-line shock spring, and anchored with a stake.
- Selectivity features: Pan tension set so approximately two to four pounds of pressure triggered the trap, and was checked and readjusted as needed after capture.
- Special considerations for practicality: This device also meets BMP criteria for Eastern coyote.



## Average Mechanical Description and Attributes

Inside jaw spread (at dog): 5 ½ inches

Inside jaw spread (between below-jaw lamination): 5 inches

Inner width: 6 inches

Inside width at jaw hinge posts: 6 3/8 inches

Jaw width: 1/2 inch hexagonal jaw

Jaw thickness: 3/16 inch

Jaw thickness with lamination: <sup>5/8</sup> inch

Lamination: 3/16 inch above-jaw, 3/16 below-jaw

Jaw offset: 1/4 inch

Main trap springs: Two 0.160 inch wire-diameter springs Additional springs: Two 0.115 inch wire-diameter springs

Base plate: Reinforced with D-ring

Any trap that has similar specifications may be considered a BMP trap regardless of brand or source of modification, although performance information on all other BMP criteria (see "Criteria for Evaluation of Trapping Devices": Introduction pp. 4-6) needs to be considered as well. The trap tested was the Bridger™ No. 3 coil-spring, modified, offset (by manufacturer), double laminated, four-coiled (Figure WC16).

### Additional Information

- Chain attachment used in trap testing: 18 inch center-mounted with three swivels, one shock spring, and attached to a metal grapple.
- Selectivity features: Brass pan tension machine screw; pan tension set so two
  pounds of pressure triggered the trap, and checked and readjusted as needed
  after every capture.
- Special considerations for practicality: This device also meets BMP criteria for Eastern coyotes.

Best Management Practices for Trapping in the United States





Figure WC16. Offset and double laminated jaw coilspring trap (open)



**WESTERN COYOTE** 



Figure WC17. Offset and wide jaw coil- spring trap (open)



Figure WC18. Offset and wide jaw coil- spring trap (open)

Inside jaw spread (at dog): 5 3/4 inches

Inner width: 5 <sup>5/</sup>16 inches

Inner width at jaw hinge posts: 5 13/16 inches

Jaw width: <sup>1/2</sup> inch Jaw thickness: <sup>3/8</sup> inch Jaw offset: <sup>1/4</sup> inch

Main trap springs: Four 0.148 inch wire-diameter springs

Base plate: Reinforced with D-ring

Any trap that has similar specifications may be considered a BMP trap regardless of brand or source of modification, although performance information on all other BMP criteria (see "Criteria for Evaluation of Trapping Devices": Introduction pp. 4-6) needs to be considered as well. The trap tested was the Minnesota Brand MB650™ offset coil-spring, four-coiled (Figure WC17).

### Additional Information

- Chain attachment used in trap testing: 18 inch center-mounted with three swivels, one shock spring, and anchored with a stake.
- Selectivity features: Brass pan tension machine screw; pan tension set so two pounds of pressure triggered the trap, and checked and readjusted as needed after every capture.
- Special considerations for practicality: This device also meets BMP criteria for American badger and gray wolf.



### Average Mechanical Description and Attributes

Inside jaw spread (at dog): 5 13/16 inches

Inner width: 5 <sup>7/</sup>16 inches

Inner width at jaw hinge posts: 5 <sup>7/8</sup> inches Jaw width: <sup>1/2</sup> inches smooth round jaw

Jaw thickness: <sup>3/</sup>8 inches Jaw offset: <sup>13/</sup>16 inches

Main trap springs: Four 0.146 inch wire-diameter springs

Base plate: Reinforced with D-ring

Any trap that has similar specifications may be considered a BMP trap regardless of brand or source of modification, although performance information on all other BMP criteria (see "Criteria for Evaluation of Trapping Devices": Introduction pp. 4-6) needs to be considered as well. The trap tested was the Sterling™ MJ600 offset coil-spring trap, four-coiled (Figure WC18).

- Chain attachment used in trap testing: 18 inch center-mounted with three swivels, one shock spring, and anchored with a stake.
- Special considerations for practicality: This device also meets BMP criteria for American badger.



Inside jaw spread (at dog): 5 3/8 inches

Inner width: 5 1/4 inches

Inside width at jaw hinge posts: 5 <sup>5/</sup>16 inches

Jaw width: 9/16 inch Jaw thickness: 3/16 inch

Jaw thickness with lamination: 3/8 inch

Lamination: <sup>3/</sup>16 inch above-jaw, round rod lamination

Jaw offset: 1/4 inch

Main trap springs: Four 0.125 inch diameter wire coil-springs

Base plate: Reinforced, D-ring chain attachment

Any trap that has similar specifications may be considered a BMP trap regardless of brand or source of modification, although performance information on all other BMP criteria (see "Criteria for Evaluation of Trapping Devices": Introduction pages 4-6) needs to be considered as well. The trap tested was the KB Compound 5.5<sup>TM</sup> coilspring trap modified with offset, laminated jaws (lamination on top of jaws (Figures WC19a and WC19b).

### Additional Information

- Chain attachment used in trap testing; 11 inch chain mounted at either end of compound levers on trap base, two swivels, and anchored with a stake.
- Unique features: Compound levers attached to the underside of trap base act as a shock spring. When extended (due to captured animal lunging or pulling), the compound levers also increase tension on trap jaws (Figure WC19c).
- Selectivity features: Pan tension set so two to four pounds of pressure triggered the trap, and was checked and readjusted as needed after capture.
- Special considerations for practicality: This device also meets BMP criteria for Eastern coyote and badger.



### Average Mechanical Description and Attributes

Inside jaw spread (at doa): 4 <sup>3</sup>/<sub>4</sub> inches

Inner width: 5 <sup>7</sup>/<sub>8</sub> inches

Inside width at jaw hinge posts: 6 1/4 inches Jaw width: 1/2 inch wide, smooth jaw

Jaw thickness: 3/8 inch Jaw offset: 3/16 inch

Main trap springs: Two 0.145 inch diameter wire coil-springs

Base plate: Reinforced, D-ring chain attachment

Any trap that has similar specifications may be considered a BMP trap regardless of brand or source of modification, although performance information on all other BMP criteria (see "Criteria for Evaluation of Trapping Devices": Introduction pages 4-6) needs to be considered as well. The trap tested was the MB 550-RC™ coil-spring trap with offset jaws (Figures WC20a and WC20b).

- Chain attachment used in trap testing; 18 inch chain center-mounted with three swivels, one in-line shock spring, and anchored with a stake.
- Selectivity features: Pan tension set so ~3.2 pounds of pressure triggered the trap.
- Special considerations for practicality: This device also meets BMP criteria for Eastern coyote, badger and bobcat.



Figure WC19a. Offset, laminated iaw coil-spring trap (open)



Figure WC19b. Offset, laminated jaw coil-spring trap (closed)



Figure WC19c. Compound levers



Figure WC20a. Offset, wide jaw coil-spring trap (open)



coil-spring trap (closed)





Figure WC21a. Offset, double laminated jaw coil-spring trap (closed)



Figure WC21b. Offset, double laminated jaw coil-spring trap



Figure WC22a. Offset, double laminated jaw coil-spring trap



Figure WC22b. Offset, double laminated jaw coilspring trap

Inside jaw spread (at dog): 4 3/4 inches

Inner width: 6 inches

Inside width at jaw hinge posts: 6 1/8 inches

Jaw width: <sup>1/</sup>2 inch Jaw thickness: <sup>3/</sup>16 inch

Jaw thickness with lamination: <sup>5/8</sup> inch

Lamination:  $^{3}/_{16}$  inch above jaw and  $^{1}/_{4}$  inch below jaw

Jaw offset: 3/16 inch

Main trap springs: 0.145 diameter wire coil-springs Base plate: Reinforced, D-ring chain attachment

Any trap that has similar specifications may be considered a BMP trap regardless of brand or source of modification, although performance information on all other BMP criteria (see "Criteria for Evaluation of Trapping Devices": Introduction pages 4-6) needs to be considered as well. The trap tested was the Oneida Victor™ #3 equipped with <sup>3</sup>/16-inch offset, double rounded steel jaw laminations (<sup>3</sup>/16-inch on top side of jaw and <sup>1</sup>/4-inch on underside of jaws) and with 2 coil springs (Figures WC 21a and WC 21b).

### Additional Information

- Chain attachment used in trap testing; 9 inch chain center-mounted with three swivels, one in-line shock spring, and anchored with a stake.
- Selectivity features: Pan tension set so approximately two to four pounds of pressure triggered the trap, and was checked and readjusted as needed after capture.
- Special considerations for practicality: This device also meets BMP criteria for Eastern coyote.



### Average Mechanical Description and Attributes

Inside jaw spread (at dog): 4 <sup>3</sup>/<sub>4</sub> inches

Inner width: 6 inches

Inside width at jaw hinge posts: 6 1/8 inches

Jaw width: <sup>1/</sup>2 inch Jaw thickness: <sup>3/</sup>16 inch

Jaw thickness with lamination: <sup>5</sup>/<sub>8</sub> inch

Lamination: 3/16 inch above jaw and 1/4 inch below jaw

Jaw offset: <sup>3/</sup>16 inch

Main trap springs: 0.145 diameter wire coil-springs Additional springs: 0.115 inch diameter wire coil-springs

Base plate: Reinforced, D-ring chain attachment

Any trap that has similar specifications may be considered a BMP trap regardless of brand or source of modification, although performance information on all other BMP criteria (see "Criteria for Evaluation of Trapping Devices": Introduction pages 4-6) needs to be considered as well. The trap tested was the Oneida Victor™ #3 equipped with <sup>3</sup>/16-inch offset, double rounded steel jaw laminations (<sup>3</sup>/16-inch on topside of jaw and <sup>1</sup>/4-inch on underside of jaws) and with 4 coil springs (Figures WC22a and WC22b).

- Chain attachment used in trap testing; 9 inch chain center-mounted with three swivels, one in-line shock spring, and anchored with a stake.
- Selectivity features: Pan tension set so approximately two to four pounds of pressure triggered the trap, and was checked and readjusted as needed after capture.
- Special considerations for practicality: This device also meets BMP criteria for Eastern coyote.



Inside jaw spread (at dog): 5 <sup>3</sup>/<sub>4</sub> inches

Inner width: 5 <sup>5/</sup>16 inches

Inside width at jaw hinge posts: 5 13/16 inches

Jaw width: 1/2 inch Jaw thickness: 3/8 inch

Jaw thickness with laminations: 9/16 inch

Lamination: 3/16 inch above jaw and 3/16 inch below jaw

Jaw offset: 3/4 inch

Main trap springs: Four 0.148 inch diameter wire coil-springs

Base plate: Reinforced, D-ring chain attachment

Any trap that has similar specifications may be considered a BMP trap regardless of brand or source of modification, although performance information on all other BMP criteria (see "Criteria for Evaluation of Trapping Devices": Introduction pages 4-6) needs to be considered as well. The trap tested was the Minnesota Brand™ MB650 OLIL (with 1/4-inch offset, double lamination (3/16-inch on topside of jaw and <sup>3/</sup>16-inch on underside of jaws) and with 4 coil springs (Figures WC23a and WC23b).

### Additional Information

- Chain attachment used in trap testing; 9 inch chain center-mounted with three swivels, one in-line shock spring, and anchored with a stake.
- Selectivity features: Pan tension set so approximately two to four pounds of pressure triggered the trap, and was checked and readjusted as needed after capture.
- Special considerations for practicality: This device also meets BMP criteria for Eastern coyote.



### Average Mechanical Description and Attributes

Inside jaw spread (at dog): 5 <sup>3</sup>/<sub>4</sub> inches

Inner width: 5 1/4 inches

Inside width at jaw hinge posts: 6 inches Jaw width: 1/2 inch wide, square jaw

Jaw thickness: <sup>3/</sup>16 inch

Jaw thickness with lamination: <sup>1</sup>/<sub>2</sub> inch Lamination: <sup>1</sup>/<sub>4</sub> inch above-jaw lamination

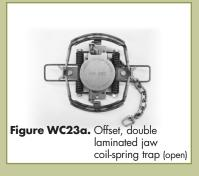
Jaw offset: 3/16 inch

Main trap springs: Two 0.150 inch wire-diameter springs

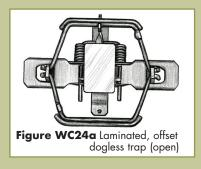
Base plate: Reinforced with D-ring

Any trap that has similar specifications may be considered a BMP trap regardless of brand or source of modification, although performance information on all other BMP criteria (see Introduction: "Criteria for Evaluation of Trapping Devices" pages 4-6) needs to be considered as well. The trap tested was the Montana Special<sup>TM</sup> No. 3 dogless coil-spring trap modified with offset, laminated jaws (lamination on top of jaws) (Figures WC24a & WC24b).

- Chain attachment used in trap testing: 18 inch center-mounted with three swivels, one shock spring, and anchored with a stake.
- Selectivity features: Pan tension machine screw; pan tension set so two to four pounds of pressure triggered the trap and was checked and readjusted as needed after every capture.
- Special considerations for practicality: This device meets BMP criteria for Eastern coyotes.











Inside jaw spread (at dog): 5 inches

Inner width: 4 11/16 inches

Inside width at jaw hinge posts: 5 inches Jaw width: 3/8 inch wide, smooth round jaw

Jaw thickness: <sup>3/</sup>16 inch Jaw thickness at flat face: <sup>1/</sup>4 inch

Jaw offset: 1/4 inch

Main trap springs: Two 0.142 inch wire-diameter springs

Base plate: Not reinforced

Any trap that has similar specifications may be considered a BMP trap regardless of brand or source of modification, although performance information on all other BMP criteria (see Introduction: "Criteria for Evaluation of Trapping Devices" pages 4-6) needs to be considered as well. The trap tested was the Oneida-Victor™ No. 1.75 coil-spring trap, wide jaw, offset (Figures WC25).

### Additional Information

- Chain attachment used in trap testing: 18 inch center-mounted with three swivels, one shock spring, and anchored with a stake.
- Selectivity features: Pan tension machine screw; pan tension set so two to four pounds of pressure triggered the trap and was checked and readjusted as needed after every capture.
- Special considerations for practicality: This device also meets BMP criteria for Eastern coyotes.



### Average Mechanical Description and Attributes

Inside jaw spread (at dog): 5 1/4 inches

Inner width: 4 11/16 inches

Inside width at jaw hinge posts: 5 <sup>1/</sup>16 inches Jaw width: <sup>3/</sup>8 inch wide, smooth round jaw

Jaw thickness: 3/16 inch

Jaw thickness at flat face: 1/4 inch

Jaw offset: 3/16 inch

Main trap springs: Two 0.153 inch wire-diameter springs

Base plate: Not reinforced

Any trap that has similar specifications may be considered a BMP trap regardless of brand or source of modification, although performance information on all other BMP criteria (see Introduction: "Criteria for Evaluation of Trapping Devices" pages 4-6) needs to be considered as well. The trap tested was the Oneida-Victor™ No. 2 coil-spring trap, wide jaw, offset (Figure WC26).

- Chain attachment used in trap testing: 18 inch center-mounted with three swivels, one shock spring, and anchored with a stake.
- Selectivity features: Pan tension machine screw; pan tension set so two to four pounds of pressure triggered the trap and was checked and readjusted as needed after every capture.
- Special considerations for practicality: This device also meets BMP criteria for Eastern coyotes and Western coyotes.












Figure WC27. Wide jaw, offset trap



Figure WC28. Wide jaw, offset trap

Inside jaw spread (at dog): 5 1/4 inches

Inner width: 6 3/8 inches

Inside width at jaw hinge posts: 6  $^{3/4}$  inches Jaw width:  $^{1/2}$  inch wide, smooth round jaw

Jaw thickness: 1/2 inch

Jaw thickness at flat face: 1/2 inch

Jaw offset: 1/4 inch

Main trap springs: Four 0.157 inch wire-diameter springs

Base plate: Reinforced

Any trap that has similar specifications may be considered a BMP trap regardless of brand or source of modification, although performance information on all other BMP criteria (see Introduction: "Criteria for Evaluation of Trapping Devices" pages 4-6) needs to be considered as well. The trap tested was the High Country Control Coyote Cuff<sup>TM</sup> #33 coil-spring trap, wide jaw, offset (Figure WC27).

### Additional Information

- Chain attachment used in trap testing: 18 inch center-mounted with three swivels, one shock spring, and anchored with a stake.
- Selectivity features: Pan tension machine screw with Paws-I-Trip pan; pan tension set so two to four pounds of pressure triggered the trap and was checked and readjusted as needed after every capture.



### Average Mechanical Description and Attributes

Inside jaw spread (at dog): 4 <sup>3</sup>/<sub>8</sub> inches

Inner width: 4 <sup>5/</sup>16 inches

Inner width at jaw hinge posts: 4 5/8 inches

Jaw width: <sup>1</sup>/<sub>2</sub> inch Jaw thickness: <sup>5</sup>/<sub>16</sub> inch Jaw offset: <sup>3</sup>/<sub>16</sub> inch

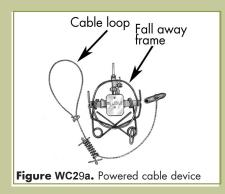
Main trap springs: Two 0.14 inch wire-diameter springs

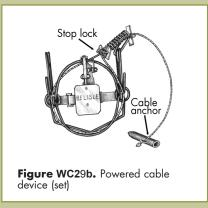
Base plate: Reinforced with D-ring

Any trap that has similar specifications may be considered a BMP trap regardless of brand or source of modification, although performance information on all other BMP criteria (see "Criteria for Evaluation of Trapping Devices": Introduction pp. 4-6) needs to be considered as well. The trap tested was the Minnesota Brand MB-450-OS<sup>TM</sup> offset coil-spring, two-coiled (Figure WC28).

- Chain attachment used in trap testing: 15 inch total; 5 inch chain, center-mounted with three swivels and one shock spring.
- Selectivity features: pan tension set so ~3-4 pounds of pressure triggered the trap, and checked and readjusted as needed after every capture.
- Special considerations for practicality: This device also meets BMP criteria for Eastern Coyotes







### Powered Cable Devices (foot capture) (Figures WC29a-29b)

Average Mechanical Description and Attributes

Inside cable retention frame spread (at dog): 6 <sup>3</sup>/<sub>8</sub> inches

Inner width: 5 <sup>3</sup>/<sub>4</sub> inches

Inside width at frame hinge posts: 6 inches

Cable retention frame width: 1/8 inch, smooth round rod

Cable retention frame thickness: 1/8 inch rod

Main trap springs: Two 0.188 inch wire-diameter rod quick-release springs

Cable diameter: <sup>1</sup>/<sub>8</sub> inch cable Cable loop stop size: 2 inches Base plate: Not reinforced

Any cable device that has similar specifications may be considered a BMP device regardless of brand or source of modification, although performance information on all other BMP criteria (see "Criteria for Evaluation of Trapping Devices": Introduction pp.4-6) needs to be considered as well. The trap tested was the Belisle™ Foot Snare.

- Cable attachment on device tested: Swivel and shock spring with a cable anchor.
- Selectivity features: Pan tension machine screw; large cable diameter and available plastic sleeve work to prevent the cable from closing to a small diameter, thus allowing small animals such as squirrels, skunks, and some raccoons to escape.
- Special considerations for practicality: Some damage and kinking of cable should be expected and will require frequent replacement as a normal part of trap maintenance and upkeep. This device also meets BMP criteria for bobcat, Canada lynx, gray fox raccoon, red foxes and Eastern coyotes.



